Supporting Information

Rec. Nat. Prod. 6:3 (2012) 212-217

A New Isoflavonolignan Glycoside from the Roots of Sophora tonkinensis

Ruiyun Yang *1, Yansu Lan 1, Zhongjing Huang 2, Changlun Shao 3, Hong Liang *1, Zhenfeng Chen 1 and Jun Li 4

¹ Key Laboratory for the Chemistry and Molecular Engineering of Medicinal Resources, Ministry of Education, School of Chemistry and Chemical Engineering, Guangxi Normal University, Guilin 541004, China

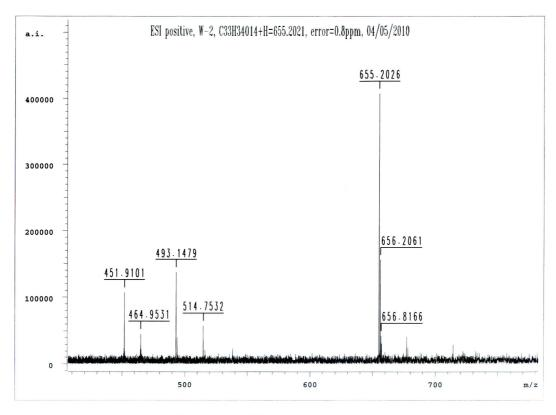
⁴ Key Laboratory of Ecology of Rare and Endangered Species and Environmental
Conservation, Ministry of Education, College of Environment and Resources,
Guangxi Normal University, Guilin 541004, China

Table of Contents	Page
S1: HRESI-MS Spectrum of Compound 1	3
S2: ${}^{1}\text{H-NMR}$ (500 MHz, DMSO- d_{6}) Spectrum of Compound 1	4
S3: Expansion of the ¹ H-NMR Spectrum of Compound 1	5
S4: Expansion of the ¹ H-NMR Spectrum of Compound 1	6
S5: Expansion of the ¹ H-NMR Spectrum of Compound 1	7
S6: 13 C-NMR (125 MHz, DMSO- d_6) Spectrum of Compound 1	8
S7: Expansion of the ¹³ C-NMR Spectrum of Compound 1	9
S8: Expansion of the ¹³ C-NMR Spectrum of Compound 1	10
S9: DEPT Spectrum of Compound 1	11

² School of Chemistry and Ecological Engineering, Guangxi University for Nationalities, Nanning 530006, China

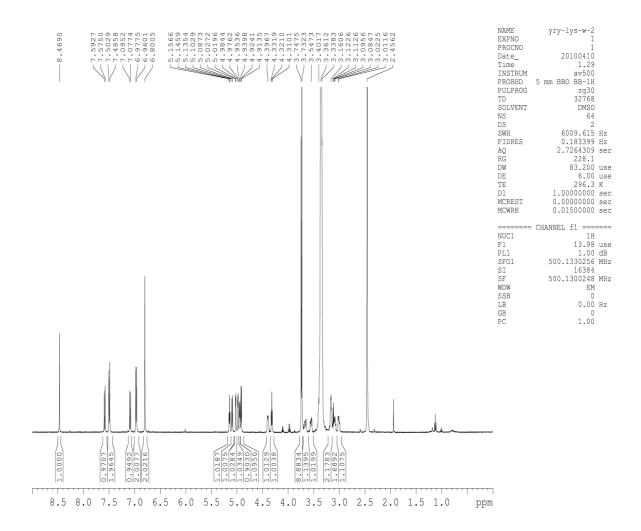
³ School of Medicine and Pharmacy, Ocean University of China, Qingdao 266003, China

S10: COSY (500 MHz) Spectrum of Compound 1	12
S11: HMQC (500 MHz) Spectrum of Compound 1	13
S12: HMBC (500 MHz) Spectrum of Compound 1	14



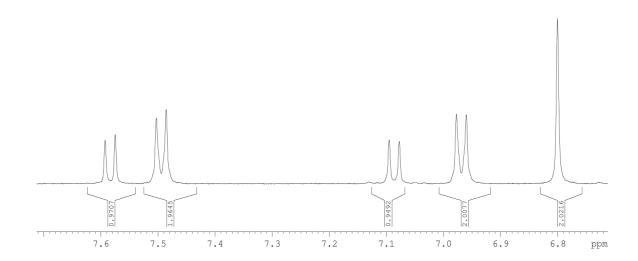
/u/data/TRAINING/zhangli0503/1/pdata/1 xspec Wed Jun 2 11:48:57 201

S1: HRESI-MS Spectrum of Compound 1



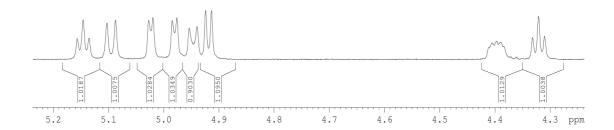
S2: ¹H-NMR (500 MHz, DMSO- d₆) Spectrum of Compound 1



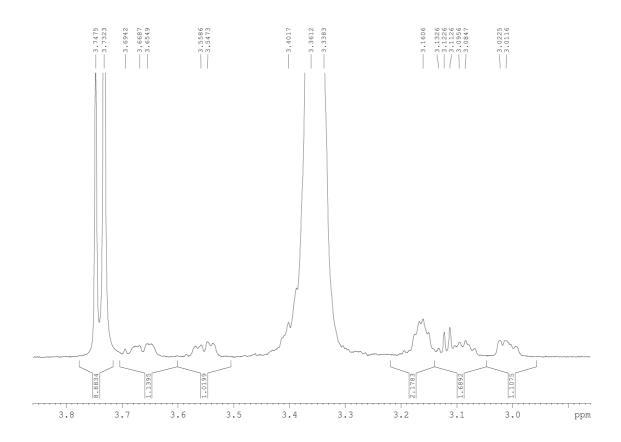


S3: Expansion of the ¹H-NMR Spectrum of Compound 1

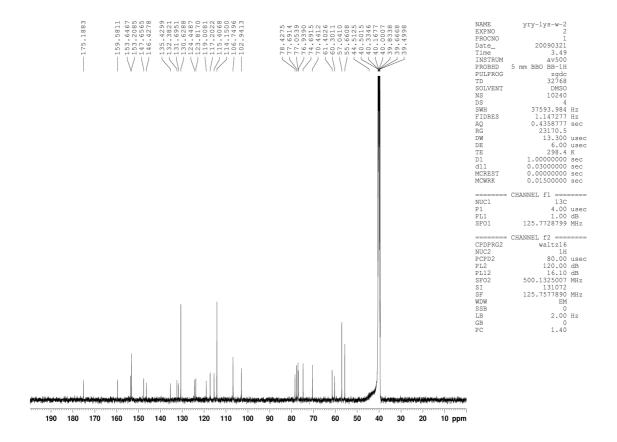
.1566 .1459	1029	.0272	9844	9 9 9 9	.3319 .3210 .3101
1 2 2	2 2	10, 10	44 4444		4 4 4



S4: Expansion of the ¹H-NMR Spectrum of Compound 1

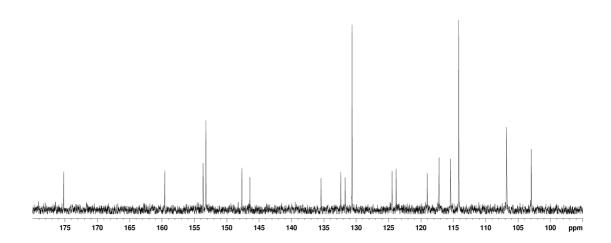


S5: Expansion of the ¹H-NMR Spectrum of Compound 1



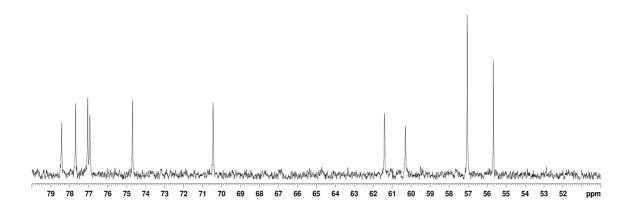
S6: 13 C-NMR (125 MHz, DMSO- d_6) Spectrum of Compound 1



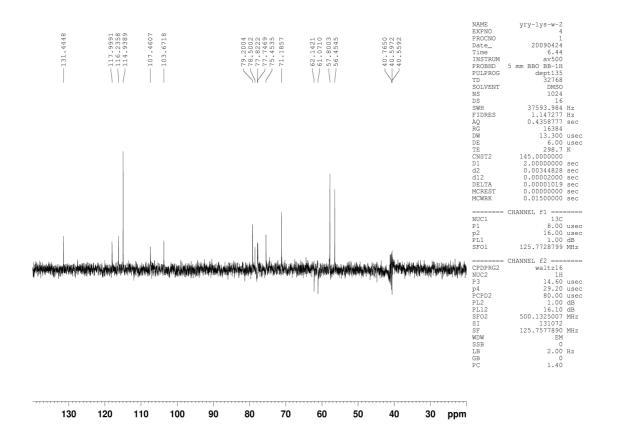


S7: Expansion of the ¹³C-NMR Spectrum of Compound 1

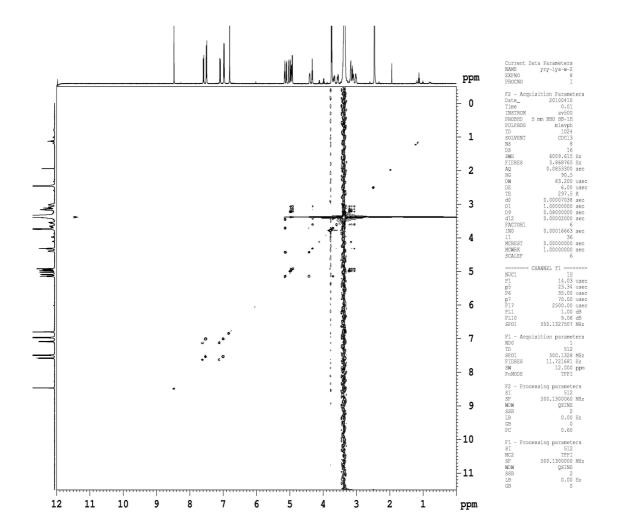




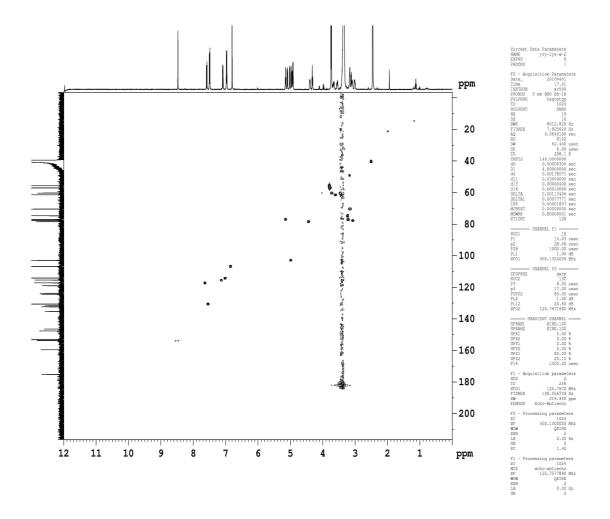
S8: Expansion of the ¹³C-NMR Spectrum of Compound 1



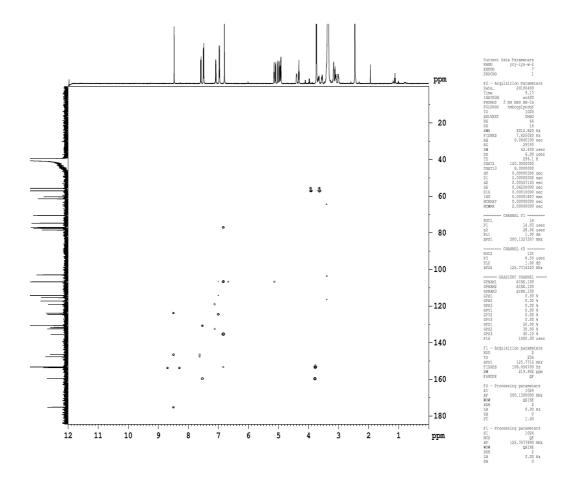
S9: DEPT Spectrum of Compound 1



S10: COSY (500 MHz) Spectrum of Compound 1



S11: HMQC (500 MHz) Spectrum of Compound 1



S12: HMBC (500 MHz) Spectrum of Compound 1